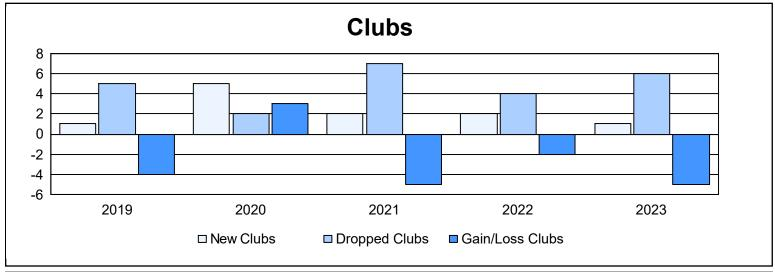
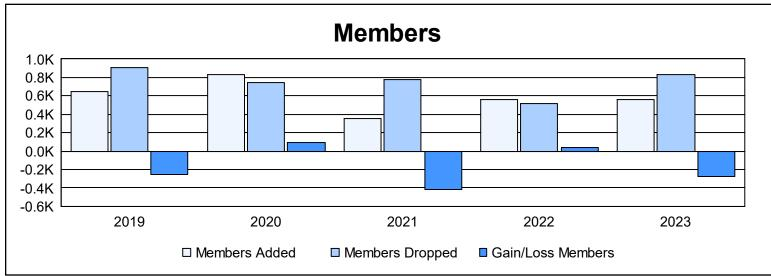
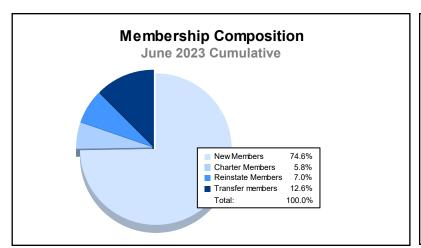
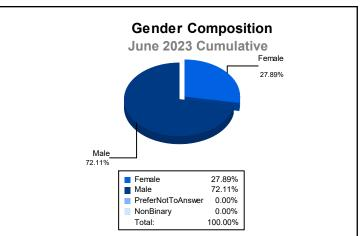
District 330 A As of June 2023 Cumulative

Year	New Clubs	Dropped Clubs	Gain/ Loss Clubs	New Members	Charter Members	Reinstate Members	Transfer Members	Total Member Added	Total Members Dropped	Gain/ Loss Members
2018-2019	1	5	-4	542	30	11	66	649	908	-259
2019-2020	5	2	3	639	127	46	23	835	745	90
2020-2021	2	7	-5	276	55	10	11	352	774	-422
2021-2022	2	4	-2	483	64	7	11	565	521	44
2022-2023	1	6	-5	414	32	39	70	555	828	-273
Average	2	5	-3	471	62	23	36	591	755	-164









MBR0065 Page 2 of 2 5/10/2024 0:27:33PM